


MICRO-RETAIL PATTERN BOOK

PREPARED BY THE

COASTAL RESILIENCE DESIGN STUDIO
FOR THE TOWN OF LITTLE CREEK, DELAWARE







WELCOME TO WATERMAN'S VILLAGE.

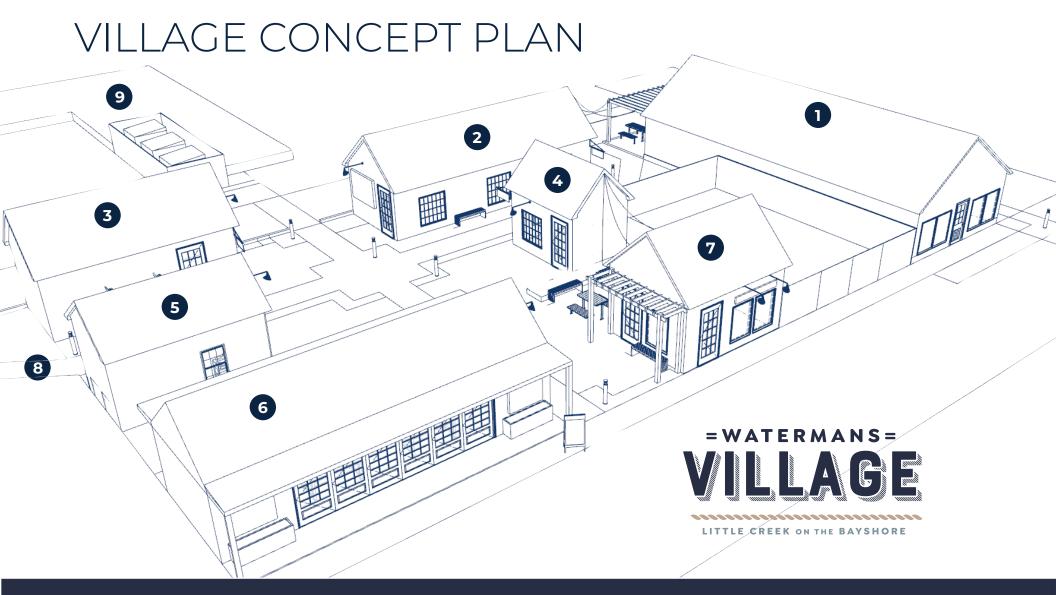
A REINTERPRETATION OF A SMALL TOWN SEAPORT,
THIS MICRO-RETAIL CENTER BUILDS ON OUR COASTAL
HISTORY TO CREATE AN INSPIRED SHOPPING AND DINING
EXPERIENCE THAT IS UNIQUELY LITTLE CREEK.



CREATED FOR







Micro-Retail

Inspired by the ingenuity to reuse FEMA trailers as emergency storefronts along the Mississippi Gulf Coast in the aftermath of Hurricane Katrina, the first Micro-Retail units have proven to be an invaluable asset to small coastal towns looking for economic opportunity and resiliency. Characterized by a small footprint, modular design and portablity, these structures can house businesses at an attainable and sustainable scale.

- Little Creek Grill & Patio
 Full service deli with a
 12'x 24' patio with
 pergola & rear side
 privacy fence
- 2 Lucky's Bait & Tackle
 14'x 36' Year-Round Retail
 Located at the rear for
 ease of boat/trailer
 parking & frequent
 commercial
 deliveries
- 3 Lil' Creek Kayak
 12' x 36' Seasonal Retail
 Located at rear for easy
 tractor access to haul
 boats to the waterfront
- Open Retail
 14'x16' Retail Space
- **5 Open Retail** 10'x22' Retail Space
- 6 Horseshoe Market
 14'x40' Three season
 market supplying
 summer produce, fall
 pumpkins &
 Christmas trees
 Located for street-front
 vibrancy and
 maximum outdoor space
- **9 Big Scoop Ice Cream** 8'x15' Seasonal Retail Includes large outdoor eating & seating space
- 8 Pedestrian Path
 Connects to the future
 development project on
 the Cavalier's site
- 9 Natural Planted Buffer Native species chosen for flood tolerance, mild salinity, and biodiversity



MAIN STREET



RESILIENT SITE DESIGN



HARDSCAPE

Coastal communities are associated with the textures of locally sourced, natural materials. They speak to the work done on the water, and off. The materials chosen for this site are **historically based**, with a focus on creating **pervious and sustainable surfaces**, using crushed oyster shells, recycled wood and reused pilings.

Combined with an ecological planting design, the site materials will blend seamlessly into the local environment.









Wood Privacy Fencing
A wood privacy fence to surround
the propane utility is recommended
for safety.



Rope & Piling Fencing
Piling and rope fencing can be
used in other areas to create casual
and playful borders.



Crushed Oyster Shell
Crushed oyster (or clam) shell is
recommended for the areas surrounding
the shops as a low maintenance, locally
sourced base material for the outdoor
expansion of retail space and gathering

NATIVE PLANT PALETTE

NATIVE TREES & SHRUBS

Native species chosen for flood tolerance, mild salinity, and biodiversity.



Marsh Elder

Iva frutescens
Native Range: US
Light Requirement: Sun
Saline marshes & shores
Size: 3-4 (10) ft
Evergreen
Salt Water Flooding
Tolerance
Sand tolerant



Red cedar

Juniperus virginiana Native Range: Eastern North America

Height: 30.00 to 65.00 feet Spread: 8.00 to 25.00 feet Bloom Time: Non-flowering

Bloom Description: Non-flowering

oun: Full sun Nater: Dry to medium Maintenance: Low

NATIVE ORNAMENTAL GRASSES

Low maintenance, colorful, hardy, and uniquely textural.









Common rush

Juncus effusus

Native Range: Eurasia, North America, Australia, New

Zealand Zone: 4 to 9

Height: 2.00 to 4.00 feet Spread: 2.00 to 4.00 feet

Bloom Description: Yellowish-

green

Water: Dry to Wet

Maintenance: Low Sun: Full sun

Pink muhlygrass

Muhlenbergia capillaris

Native Range: Western-central United States

Zone: 5 to 9

Height: 2.00 to 3.00 feet Spread: 2.00 to 3.00 feet Bloom Time: September to

November

Bloom Description: Pink Sun: Full sun to part shade Water: Dry to medium Maintenance: Low

Little bluestem

Schizachyrium scoparium

Native Range: Eastern North America Zone: 3 to 9

Height: 2.00 to 4.00 feet Spread: 1.50 to 2.00 feet

Water: Dry to medium Rain Garden

Sun: Full sun

Fox sedge

Carex vulpinoidea

Native Range: North America

Zone: 3 to 7

Height: 1.00 to 3.00 feet Spread: 0.50 to 2.00 feet Bloom Time: May to July Bloom Description: Green Sun: Full sun to part shade

Water: Wet
Maintenance: Low

NATIVE VINES

Provide a long season of color, vertical interest, pollinator support, and provide shade when used on pergola structures.



Coral honeysuckle

Lonicera sempervirens

Vine

Evergreen

Soil Description: Various soils, but rich preferred

Sandy, Sandy Loam, Medium Loam

Usually 15 to 20 feet

NATIVE PERENNIALS

Low maintenance, add seasonal color and texture, support pollinators, and provide ecological diversity.







Large coneflower

Rudbeckia maxima

Native Range: Central and southern United States

Zone: 4 to 9

Height: 5.00 to 7.00 feet Spread: 3.00 to 4.00 feet Bloom Time: June to July Bloom Description: Yellow rays surround dark brown center cone

Sun: Full sun

Water: Dry to medium Maintenance: Low

American boneset

Eupatorium perfoliatum

Native Range: Southeastern United States

Zone: 3 to 8

Height: 4.00 to 6.00 feet Spread: 3.00 to 4.00 feet Bloom Time: July to September Bloom Description: White Sun: Full sun to part shade Water: Medium to wet

Maintenance: Low

Suggested Use: Rain Garden

Rattlesnake master

Eryngium yuccifolium

Native Range: United States

Zone: 3 to 8

Height: 4.00 to 5.00 feet Spread: 2.00 to 3.00 feet Bloom Time: June to September Bloom Description: Greenish-white

Sun: Full sun

Water: Dry to medium Maintenance: Low Flower: Showy

Tolerate: Drought, Erosion, Clay Soil, Dry Soil,

Shallow-Rocky Soil

ARCHITECTURAL VERNACULAR



GOLOR PALETTE

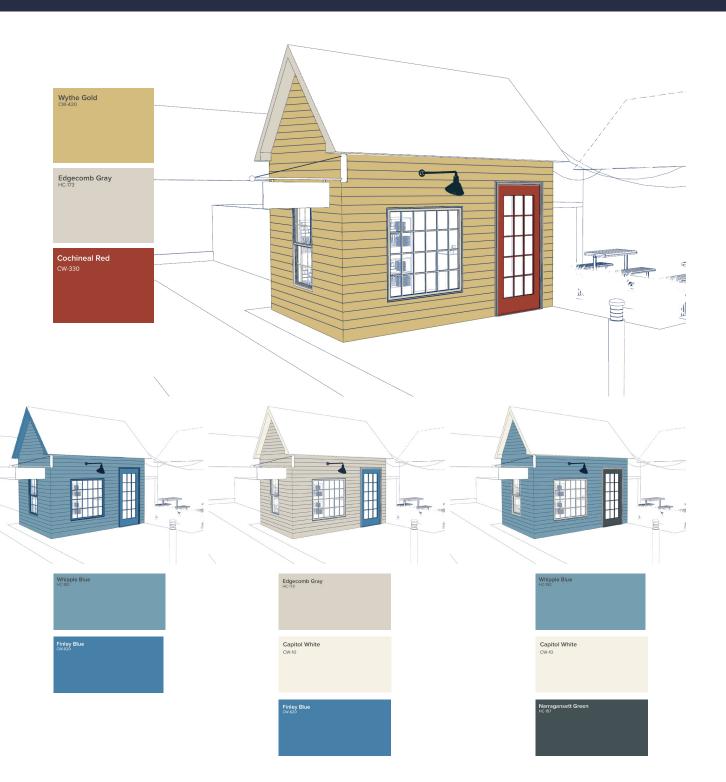
CRDS recommends using **historic based colors** that work with the established Little Creek palette.

The Williamsburg® Paint Color Collection and The Historical Colors Collection, both from Benjamin Moore are a good resource for colors.

Body colors in muted blues, golds, and off-whites, accented with deep green or an occasional red gives the village a historic seaside appeal.

Wythe Gold


Summerdale Gold



ROOF PITCH

After reviewing the exsiting historic architecture in LIttle Creek, CRDS recommends **side gable** buildings with a **minimum 10/12 roof pitch** for microretail units.

A high roof pitch blends with the existing historic architecture in Little Creek (seen below), provides an appropriate **sense of scale**, and allows for **second floor storage**.











SIDING & ROOFING

The historic structures in Little Creek are primarily covered in **clapboard style siding**.

CRDS recommends the use of HardiePlank siding for both its historic profile and durability over time.

Existing and historic roof materials are primarliy standing seam metal and architectural shingles. We recommend the use of either material in neutral tones.





https://houseandhome.com/decorating-design/diy-projects/diy-garden-shed/



https://www.roofingcontractor.com/articles/90810-old-world-charm-new-metal-roof-and-detailing-highlight-farmhouse-renovation

WINDOWS &DOORS

Blend the tradition of historic residential windows with commercial purpose by mixing divided lite, double-hung windows on the sides and rear of the cottages, while placing large, fixed windows on the front for retail display.

A series of **sliding carriage-style doors** on the produce market will allow the retail square footage to double during the growing season and provide a well-lit storefront display in the evenings and winter.

Full glass entry doors will invite shoppers inside. Adding two rear exit doors on the market encourages shoppers through the store and out into the village beyond. Transparency encourages movement.



SIGNAGE

A collection of sign types will provide direction, information, and brand recognition.

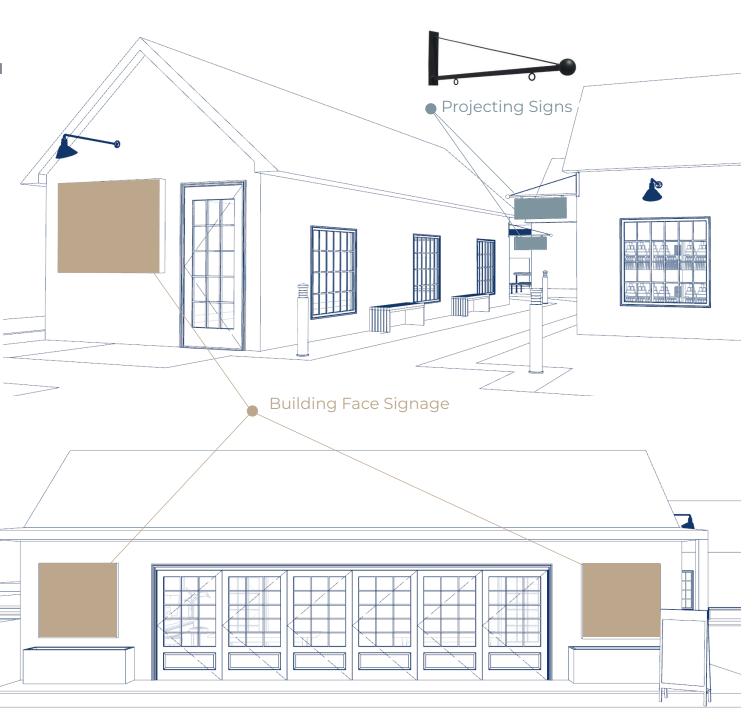
Projecting signs should be used on corner shops or along pathways for multiple views and directionality.

Building face signs should be used on building fronts, next to or above doorways and windows, and above the cash-wrap on the interior.

Temporary signs like sandwich boards allow for **low cost** daily updates and advertisements.







LIGHTING

Gooseneck lighting is a **traditional**

storefront choice. The lights can be directed at windows, doors, signage, or all three. Piling lights are recommended to light the path through the village. They evoke the feeling of traditional dock lights and are approprate fixtures to cap the Post Lights Gooseneck pilings that define the Little Creek aesthetic.

ACCESSORIES

String lights **extend the sales day** and make for great eating and gathering area ambiance.

Railway sleepers create long lasting benches, however, **the traditional Delaware** boardwalk style bench is a local favorite and a great option.

Other elements like buoys, oars, and hand painted directional signs add **vibrancy** and fun to the village.













 $\label{lem:https://tiny-dog-press.myshopify.com/products/beach-boardwalk-bench-rehoboth-delaware-letterpress-card$

BUSINESS CHARACTER











25

LITTLE CREEK
BAYSHORE BYWAY

35 °F





